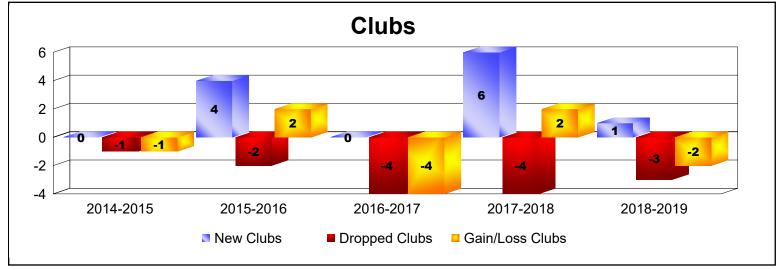
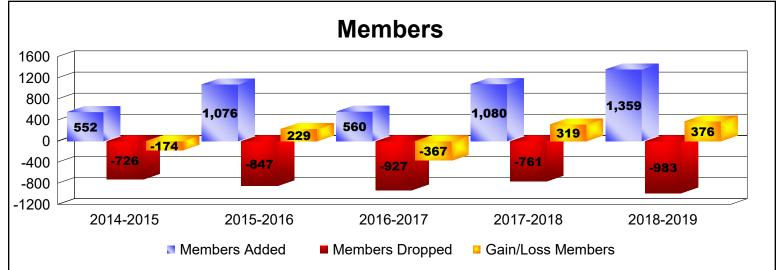
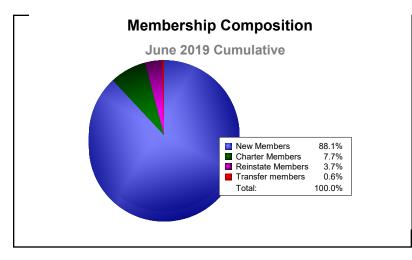
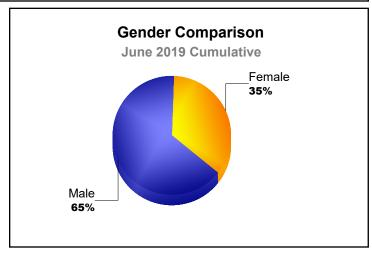
District 355 D As of June 2019 Cumulative

Year	New Clubs	Dropped Clubs	Gain/ Loss Clubs	New Members	Charter Members	Reinstate Members	Transfer Members	Total Member Added	Total Members Dropped	Gain/ Loss Members
2014-2015	0	-1	-1	505	16	28	3	552	-726	-174
2015-2016	4	-2	2	872	167	33	4	1076	-847	229
2016-2017	0	-4	-4	531	5	17	7	560	-927	-367
2017-2018	6	-4	2	805	242	25	8	1080	-761	319
2018-2019	1	-3	-2	1197	104	50	8	1359	-983	376
Average	2	-3	-1	782	107	31	6	925	-849	77









MBR0065 Page 1 of 1 10/23/2019 1:29:20PM